

Waveguide Power Amplifier

MM-MPA-040060-29-30 40 to 60 GHz

General Description:

MM-MPA-040060-29-30 is a Waveguide Power Amplifier that operates over the frequency range of 40 to 60 GHz. This model provides a typical gain of 29 dB. It provides a Psat of 30 dB typical and operates on +20 VDC witha typical current draw of 3000 m A.

Features:

Ultra Wide Band: 40-60 GHz

Psat: 30 dB

 Internally regulated Unconditionally stable

Gain: 29 dB

Electrical Specifications (23°C):

Applications:

- **Radar Systems**
- **Communication Systems**
- Receivers Systems

Parameter	Value			l linite
	Min	Тур	Max	Units
Frequency Range	40		60	GHz
Gain	25	29		dB
Gain Flatness		-		dB
Psat	30			dBm
Output Power (P1dB)		-		dBm
Input VSWR		2.0		:1
Output VSWR		2.0		:1
RF Input Power		-		dBm
DC Voltage		+20		V
DC Current		3000		mA

Absolute Maximum Ratings:

Condition	Value	
DC Voltage	+20 V	
Maximum Input Power(CW)	TBD	
ESD sensitivity (HBm)	Class 0, passed 150V	

Mechanical Specifications:

Parameter	Value	
Length	58 mm	
Width	57 mm	
Height	48 mm	
RF Connector	WR19/UG-383	

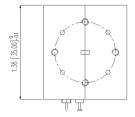


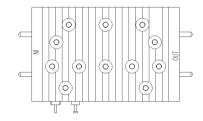
Focus on the future Waveguide Power Amplifier

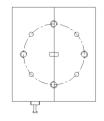
MM-MPA-040060-29-30 40 to 60 GHz


Outline Drawing:











mm(Inches)

Environmental Conditions:

Parameter	Standard	Description	
Operational Temperature		-10°C~+65°C	
Storage Temperature		-55°C~+125°C	
Random Vibration	MIL-STD-883K, Method 2026, Cond. IB	50 - 2000 Hz, 7.3 Grms	
Humidity	MIL-STD-202, Method 103B, Cond. B	100% RH at 35c, 95%RH at 40°C	
Altitude	MIL-STD-883K, Method 1001, Cond. C	50,000 feet	

Caution:

- Exceeding absolute maximum ratings shown will damage the device.
- The device is static sensitive. Always follow ESD rules when working with the device.
- Heat Sink required during operation.

Please note, all information contained in this data sheet is subject to change without notice.

ver 2.0 0318